# **SECTOR UPDATE**

# **REITs - Singapore**

S-REITs Monthly Update (Nov 24)

The Fed is expected to proceed with rate cuts in a gradual and measured pace. Government bond yields have stabilised after the initial kneejerk surge in response to the re-election of Donald Trump as President of the US. Many blue-chip S-REITs have already corrected and are trading at attractive yields of 6-7%. Maintain OVERWEIGHT. BUY data centre REITs DCREIT (Target: US\$0.95) and MINT (Target: S\$3.05). BUY retail REITs FCT (Target: S\$2.79) and LREIT (Target: S\$0.77).

WHAT HAPPENED IN NOVEMBER

- FSTREI corrected 3.8% and massively underperformed the STI's gain of 5.1% in November. US core PCE inflation was stable at 2.8% yoy in Oct 24. Yield for 10-year Singapore government bonds eased 8bp mom to 2.74% in November.
- KDCREIT acquiring SGP7 and SGP8. KDCREIT is acquiring two Al-ready hyperscale data centres SGP7 and SGP8 located at 82 Genting Lane in Singapore from a 60:40 joint venture between Keppel's Connectivity Division and Cuscaden Peak Investments for S\$1.38b. SGP7 and SGP8 are purpose-built and designed for Al inference workload. They offer ultra-low latency connectivity being near a cable landing station. The proposed acquisition is accretive to pro forma 1H24 DPU by 8.1%.
- CICT has completed the divestment of 21 Collyer Quay, a 21-storey Grade A office building at Raffles Place, for S\$688m on 11 Nov 24 (valuation). The buyer is said to be the family of founder of hotpot chain Haidilao. The exit yield is attractive at below 3.5%. We estimate the divestment gain at about S\$35m. Management does not expect any material impact on DPU and NAV per unit. CICT's pro forma aggregate leverage as of Jun 24 is expected to decline from 39.9% to 38.3%. The lower gearing provides financial flexibility for CICT to pursue yield-accretive acquisitions of integrated developments.
- CLAR developing logistics property in the US. CLAR has acquired a parcel of land at 178 & 179 Quality Drive in the city of Summerville, a sub-market of Charleston, South Carolina, in the US. The land will be developed into a new logistics property Summerville Logistics Center at an estimated total cost of S\$94.8m. This is CLAR's first development project in the US. Key features for the two single-storey buildings with NLA of 548,862sf include high ceilings with a clear height of 9.8m and a rear loading configuration. The stabilised NPI yield for the first year is 7.2% post-transaction costs.
- **PGNREIT divesting Figtree Grove.** PGNREIT has entered into a put and call option to divest its 85% stake in Figtree Grove Shopping Centre at Wollongong, Australia for A\$192m (5% premium above valuation). The divestment is expected to complete in 1Q25.

#### **OVFRWFIGHT**

(Maintained)

#### SEGMENTAL RATING

S-REITs	OVERWEIGHT
Healthcare REITs	MARKET WEIGHT
Hospitality REITs	OVERWEIGHT
Industrial REITs	OVERWEIGHT
Office REITs	MARKET WEIGHT
Retail REITs	OVERWEIGHT

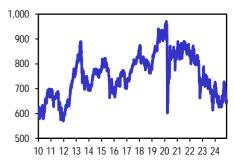
Source: UOB Kay Hian

#### **TOP S-REIT PICKS**

Company	Rec	Share Price	Target Price			
		(S\$)	(S\$)			
FCT	BUY	2.13	2.79			
DCREIT (US\$)	BUY	0.615	0.95			
LREIT	BUY	0.56	0.77			
MINT	BUY	2.32	3.05			

Source: UOB Kay Hian

#### FTSE ST ALL-SHARE REITS INDEX (FSTREI)



Source: UOB Kay Hian

ANALYST(S)

Jonathan Koh, CFA, MSc Econ +65 6590 6620 jonathankoh@uobkayhian.com

## TOP 20 S-REITS RANKED BY MARKET CAPITALISATION - VITAL STATISTICS

				Price	Target	Mkt Cap	DPL	J (¢)	Yield	l (%)	Yield Spre	ead* (%)	Interest	Aggregate	WALE
Name	Ticker	Rec	Curncy	29 Nov 24	Price	(US\$m)	Curr	Fwd	Curr	Fwd	Curr	Fwd	Coverage (x)	Leverage (%)	(years)
CapLand Int Comm Trust	CICT SP	BUY	S\$	1.96	2.59	10,677	10.7	11.4	5.5	5.8	2.7	3.0	3.0	39.4	3.5
CapLand Ascendas	CLAR SP	BUY	S\$	2.62	3.74	8,599	15.4	16.2	5.9	6.2	3.1	3.4	3.7	38.9	3.7
Mapletree Ind Trust	MINT SP	BUY	S\$	2.32	3.05	4,925	13.6	14.1	5.9	6.1	3.1	3.3	4.7	39.1	4.4
Mapletree Pan Asia	MPACT SP	BUY	S\$	1.23	1.71	4,833	8.3	8.5	6.7	6.9	3.9	4.1	2.8	38.4	2.3
Mapletree Log Trust	MLT SP	HOLD	S\$	1.28	1.45	4,829	8.4	8.3	6.5	6.5	3.7	3.7	3.5	40.2	2.8
Keppel DC REIT	KDCREIT SP	BUY	S\$	2.22	2.64	3,415	9.1	10.6	4.1	4.8	1.3	2.0	5.1	39.7	6.3
Frasers Centrepoint	FCT SP	BUY	S\$	2.13	2.79	2,890	12.0	12.0	5.6	5.6	2.8	2.8	3.4	38.5	2.1
Frasers L&C Trust	FLT SP	BUY	S\$	0.91	1.44	2,555	6.6	6.7	7.3	7.3	4.5	4.5	5.0	33.0	4.2
CapLand Ascott	CLAS SP	BUY	S\$	0.89	1.38	2,522	5.5	5.9	6.1	6.6	3.3	3.8	3.6	38.3	n.a.
Suntec REIT	SUN SP	HOLD	S\$	1.14	1.18	2,486	6.2	6.4	5.5	5.6	2.7	2.8	1.9	42.3	4.0
Keppel REIT	KREIT SP	BUY	S\$	0.855	1.25	2,453	5.8	6.2	6.8	7.2	4.0	4.4	3.0	41.9	4.6
PLife REIT	PREIT SP	BUY	S\$	3.80	5.12	1,850	14.4	15.0	3.8	3.9	1.0	1.1	10.2	37.5	15.8
PARAGON REIT	PGNREIT SP	NR	S\$	0.86	n.a.	1,822	4.6	4.4	5.3	5.1	2.6	2.3	3.4	35.9	3.1
ESR-LOGOS REIT	EREIT SP	NR	S\$	0.26	n.a.	1,550	2.1	2.1	8.1	8.1	5.3	5.3	2.6	36.0	3.2
OUE REIT	OUEREIT SP	NR	S\$	0.275	n.a.	1,127	2.0	2.2	7.3	8.0	4.5	5.2	2.2	39.3	2.8
Lendlease REIT	LREIT SP	BUY	S\$	0.56	0.77	1,005	3.9	3.9	6.9	6.9	4.1	4.1	2.9	40.7	4.7
Cromwell REIT EUR	CERT SP	NR	€	1.62	n.a.	963	14.2	14.0	8.8	8.6	6.7	6.5	3.6	41.0	4.7
Far East HTrust	FEHT SP	BUY	S\$	0.615	0.82	925	4.0	4.1	6.5	6.7	3.7	3.9	2.9	30.8	n.a.
CapLand China Trust	CLCT SP	NR	S\$	0.715	n.a.	918	6.1	6.2	8.5	8.7	5.7	5.9	3.2	41.6	1.8
Starhill Global	SGREIT SP	NR	S\$	0.50	n.a.	855	3.8	3.8	7.6	7.6	4.8	4.8	3.1	37.2	8.0

\* Yield spread above 10-year government bond yield

Source: Bloomberg, UOB Kay Hian



Morning Regional Notes

Tuesday, 03 December 2024

#### S-REIT DISTRIBUTION YIELD



Source: UOB Kay Hian

#### S-REIT YIELD SPREAD



Source: UOB Kay Hian

### PEER COMPARISON

FEER COMPARISON				Price	Target	Mkt Can	p Yield (%)			Debt to	Debt to	P/NAV	
Name	Ticker	Rec	Curr	29 Nov 24	Price	(US\$m)	Hist	Curr	Fwd 1Y	Fwd 2Y	Equity (%)	Assets (%)	(x)
HEALTHCARE		-1100		27.1101.21		(004)					_quity (70)	7100010 (70)	
First REIT	FIRT SP	NR	S\$	0.255	n.a.	399	9.7	9.4	9.8	10.2	78.1	40.3	0.90
PLife REIT	PREIT SP	BUY	S\$	3.80	5.12	1,850	3.9	3.8	3.9	4.7	57.4	35.3	1.61
HOSPITALITY	-					,							
CapLand Ascott	CLAS SP	BUY	S\$	0.89	1.38	2,522	7.4	6.1	6.6	6.9	68.1	38.3	0.78
CDL HTrust	CDREIT SP	BUY	S\$	0.855	1.50	802	6.7	6.7	7.6	7.8	64.6	38.8	0.58
Far East HTrust	FEHT SP	BUY	S\$	0.615	0.82	925	6.7	6.5	6.7	6.2	38.3	30.8	0.67
Frasers HTrust	FHT SP	NR	S\$	0.42	n.a.	604	5.4	5.2	5.2	8.1	58.6	34.9	0.64
INDUSTRIAL													
AIMS APAC REIT	AAREIT SP	NR	S\$	1.27	n.a.	771	7.4	7.3	7.5	7.6	66.9	33.4	0.98
CapLand Ascendas	CLAR SP	BUY	S\$	2.62	3.74	8,599	5.8	5.9	6.2	6.4	67.5	38.9	1.16
Daiwa Hse Log Trust	DHLT SP	NR	S\$	0.59	n.a.	307	8.8	8.5	8.5	8.5	73.7	39.2	0.86
Digi Core REIT USD	DCREIT SP	BUY	US\$	0.615	0.95	797	6.0	5.8	6.5	6.5	57.7	34.8	0.91
ESR-LOGOS REIT	EREIT SP	NR	S\$	0.26	n.a.	1,550	9.9	8.1	8.1	8.1	66.2	36.0	0.88
Keppel DC REIT	KDCREIT SP	BUY	S\$	2.22	2.64	3,415	4.2	4.1	4.8	5.4	59.4	39.7	1.61
Mapletree Ind Trust	MINT SP	BUY	S\$	2.32	3.05	4,925	5.8	5.9	6.1	6.2	61.7	39.1	1.35
Mapletree Log Trust	MLT SP	HOLD	S\$	1.28	1.45	4,829	7.0	6.5	6.5	6.5	82.6	40.2	0.96
<u>OFFICE</u>													
Keppel REIT	KREIT SP	BUY	S\$	0.855	1.25	2,453	6.8	6.8	7.2	7.1	81.1	41.3	0.66
RETAIL													
Frasers Centrepoint	FCT SP	BUY	S\$	2.13	2.79	2,890	5.7	5.6	5.6	5.8	49.1	38.5	0.93
Lendlease REIT	LREIT SP	BUY	S\$	0.56	0.77	1,005	6.9	6.9	6.9	6.8	85.8	40.7	0.73
Sasseur REIT	SASSR SP	BUY	S\$	0.70	0.98	654	8.9	8.6	9.3	9.7	40.4	25.5	0.82
PARAGON REIT	PGNREIT SP	NR	S\$	0.86	n.a.	1,822	5.8	5.3	5.1	5.2	47.5	35.9	0.92
Starhill Global	SGREIT SP	NR	S\$	0.50	n.a.	855	7.3	7.6	7.6	7.8	65.9	37.2	0.70
DIVERSIFIED													
CapLand China Trust	CLCT SP	NR	S\$	0.715	n.a.	918	9.4	8.5	8.7	8.8	90.8	41.6	0.60
CapLand Int Comm Trust	CICT SP	BUY	S\$	1.96	2.59	10,677	5.5	5.5	5.8	5.9	66.2	39.4	0.92
Frasers L&C Trust	FLT SP	BUY	S\$	0.91	1.44	2,555	7.5	7.3	7.3	7.4	53.5	33.0	0.80
Mapletree Pan Asia	MPACT SP	BUY	S\$	1.23	1.71	4,833	7.2	6.7	6.9	6.8	67.7	38.4	0.72
OUE Comm REIT	OUECT SP	NR	S\$	0.275	n.a.	1,127	7.6	7.3	8.0	7.6	72.3	39.3	0.46
Suntec REIT	SUN SP	HOLD	S\$	1.14	1.18	2,486	6.3	5.5	5.6	5.6	69.5	42.3	0.54
INTERNATIONAL (US/EUF	ROPE)												
Cromwell REIT EUR	CERT SP	NR	€	1.62	n.a.	963	9.7	8.8	8.6	8.2	83.4	41.0	0.79
Elite UK REIT GBP	ELITE SP	BUY	£	0.30	0.38	224	11.4	10.0	10.3	10.4	83.8	45.1	0.77
IREIT Global	IREIT SP	NR	S\$	0.28	n.a.	281	9.5	n.a.	n.a.	n.a.	67.4	36.9	0.50
KepPacOak REIT USD	KORE SP	BUY	US\$	0.22	0.38	230	11.4	0.0	0.0	19.2	81.7	42.7	0.31
Prime US REIT USD	PRIME SP	BUY	US\$	0.165	0.36	216	16.4	2.1	2.5	28.1	94.5	47.8	0.30
Utd Hampshire REIT USD	UHU SP	BUY	US\$	0.45	0.64	263	10.6	9.2	9.8	10.3	76.6	39.9	0.61
Course, Disambera LIOD Voy III													

Source: Bloomberg, UOB Kay Hian



#### Notes Regional Morning

Tuesday, 03 December 2024

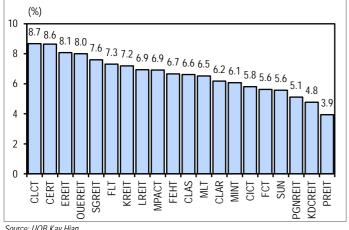
#### TOP 10 OUTPERFORMERS AND TOP 10 UNDERPERFORMERS RANKED BY WEEKLY SHARE PRICE PERFORMANCE

TOP OUTPERFORMERS (%)						TOP UNDERPERFORMERS (%)					
NAME	1MTH	3MTH	6MTH	1Y	YTD	NAME	1MTH	3MTH	6MTH	1Y	YTD
Sasseur Reit	1.4	0.7	2.9	2.2	2.2	Frasers L&C Trust	-15.0	-16.5	-8.1	-18.0	-20.9
PLife REIT	0.5	1.3	6.1	11.8	3.5	KepPacOak REIT USD	-12.0	-15.4	57.1	-13.7	-41.3
Elite UK REIT GBP	0.0	5.3	27.7	3.2	7.1	Manulife REIT USD	-8.0	4.0	51.5	98.1	28.8
Cromwell REIT EUR	0.0	11.7	13.3	25.6	14.1	Prime US REIT USD	-7.3	-13.6	39.8	47.6	-24.4
AIMS APAC REIT	0.0	-2.3	-0.8	0.0	-2.3	ESR-LOGOS REIT	-7.1	-3.7	-10.3	-11.9	-18.8
Daiwa Hse Log Trust	0.0	1.7	2.6	1.7	-9.9	Utd Hampshire REIT USD	-6.2	1.1	11.1	7.1	-10.9
Far East HTrust	-0.8	-3.9	-2.4	-4.7	-7.5	Mapletree Pan Asia	-6.1	-10.2	0.8	-10.2	-21.7
Digi Core REIT USD	-1.6	8.0	6.0	0.0	-4.7	CapLand China Trust	-5.3	2.9	6.7	-11.7	-23.1
CapLand Ascott	-1.7	-2.2	-0.6	-3.8	-10.1	OUE REIT	-5.2	-5.2	1.9	7.8	-3.5
PARAGON REIT	-1.7	-3.9	0.6	6.2	-2.8	IREIT Global	-5.1	1.8	-15.2	-22.2	-30.9

Source: Bloomberg, UOB Kay Hian

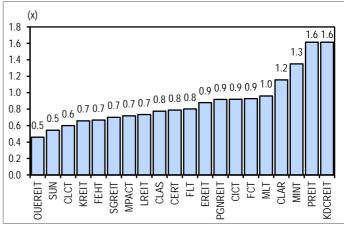
- Top outperformer: SASSR gained 1.4% due to anticipation of government policies to boost domestic consumption in China. PREIT gained 0.5% due to optimism over acquisition of 11 nursing homes in France from DomusVi. ELITE closed the month unchanged, supported by potential approval for redevelopment of its Peel Park site at Blackpool into a data centre campus.
- Top underperformer: FLT dropped 15% due to downgrade by a bulge bracket broker. US office REITs KORE, MUST and PRIME corrected 12%, 8% and 7.3% respectively.

## RANKING BY DISTRIBUTION YIELD (FORWARD)



Source: UOB Kay Hian

## **RANKING BY P/NAV (CURRENT)**



Source: UOB Kay Hian



# Regional Morning Notes

Tuesday, 03 December 2024

Disclosures/Disclaimers

This report is prepared by UOB Kay Hian Private Limited ("UOBKH"), which is a holder of a capital markets services licence and an exempt financial adviser in Singapore.

This report is provided for information only and is not an offer or a solicitation to deal in securities or to enter into any legal relations, nor an advice or a recommendation with respect to such securities.

This report is prepared for general circulation. It does not have regard to the specific investment objectives, financial situation and the particular needs of any recipient hereof. Advice should be sought from a financial adviser regarding the suitability of the investment product, taking into account the specific investment objectives, financial situation or particular needs of any person in receipt of the recommendation, before the person makes a commitment to purchase the investment product.

This report is confidential. This report may not be published, circulated, reproduced or distributed in whole or in part by any recipient of this report to any other person without the prior written consent of UOBKH. This report is not directed to or intended for distribution to or use by any person or any entity who is a citizen or resident of or located in any locality, state, country or any other jurisdiction as UOBKH may determine in its absolute discretion, where the distribution, publication, availability or use of this report would be contrary to applicable law or would subject UOBKH and its connected persons (as defined in the Financial Advisers Act, Chapter 110 of Singapore) to any registration, licensing or other requirements within such jurisdiction.

The information or views in the report ("Information") has been obtained or derived from sources believed by UOBKH to be reliable. However, UOBKH makes no representation as to the accuracy or completeness of such sources or the Information and UOBKH accepts no liability whatsoever for any loss or damage arising from the use of or reliance on the Information. UOBKH and its connected persons may have issued other reports expressing views different from the Information and all views expressed in all reports of UOBKH and its connected persons are subject to change without notice. UOBKH reserves the right to act upon or use the Information at any time, including before its publication herein.

Except as otherwise indicated below, (1) UOBKH, its connected persons and its officers, employees and representatives may, to the extent permitted by law, transact with, perform or provide broking, underwriting, corporate finance-related or other services for or solicit business from, the subject corporation(s) referred to in this report; (2) UOBKH, its connected persons and its officers, employees and representatives may also, to the extent permitted by law, transact with, perform or provide broking or other services for or solicit business from, other persons in respect of dealings in the securities referred to in this report or other investments related thereto; (3) the officers, employees and representatives of UOBKH may also serve on the board of directors or in trustee positions with the subject corporation(s) referred to in this report. (All of the foregoing is hereafter referred to as the "Subject Business"); and (4) UOBKH may otherwise have an interest (including a proprietary interest) in the subject corporation(s) referred to in this report.

As of the date of this report, no analyst responsible for any of the content in this report has any proprietary position or material interest in the securities of the corporation(s) which are referred to in the content they respectively author or are otherwise responsible for.

# IMPORTANT DISCLOSURES FOR U.S. PERSONS

This research report was prepared by UOBKH, a company authorized, as noted above, to engage in securities activities in Singapore. UOBKH is not a registered broker-dealer in the United States and, therefore, is not subject to U.S. rules regarding the preparation of research reports and the independence of research analysts. This research report is provided for distribution by UOBKH (whether directly or through its US registered broker dealer affiliate named below) to "major U.S. institutional investors" in reliance on the exemption from registration provided by Rule 15a-6 of the U.S. Securities Exchange Act of 1934, as amended (the "Exchange Act"). All US persons that receive this document by way of distribution from or which they regard as being from UOBKH by their acceptance thereof represent and agree that they are a major institutional investor and understand the risks involved in executing transactions in securities.

Any U.S. recipient of this research report wishing to effect any transaction to buy or sell securities or related financial instruments based on the information provided in this research report should do so only through UOB Kay Hian (U.S.) Inc ("UOBKHUS"), a registered broker-dealer in the United States. Under no circumstances should any recipient of this research report effect any transaction to buy or sell securities or related financial instruments through UOBKH.

UOBKHUS accepts responsibility for the contents of this research report, subject to the terms set out below, to the extent that it is delivered to and intended to be received by a U.S. person other than a major U.S. institutional investor.

The analyst whose name appears in this research report is not registered or qualified as a research analyst with the Financial Industry Regulatory Authority ("FINRA") and may not be an associated person of UOBKHUS and, therefore, may not be subject to applicable restrictions under FINRA Rules on communications with a subject company, public appearances and trading securities held by a research analyst account.



# Regional Morning Notes

Tuesday, 03 December 2024

#### **Analyst Certification/Regulation AC**

Each research analyst of UOBKH who produced this report hereby certifies that (1) the views expressed in this report accurately reflect his/her personal views about all of the subject corporation(s) and securities in this report; (2) the report was produced independently by him/her; (3) he/she does not carry out, whether for himself/herself or on behalf of UOBKH or any other person, any of the Subject Business involving any of the subject corporation(s) or securities referred to in this report; and (4) he/she has not received and will not receive any compensation that is directly or indirectly related or linked to the recommendations or views expressed in this report or to any sales, trading, dealing or corporate finance advisory services or transaction in respect of the securities in this report. However, the compensation received by each such research analyst is based upon various factors, including UOBKH's total revenues, a portion of which are generated from UOBKH's business of dealing in securities.

Reports are distributed in the respective countries or jurisdictions by the respective entities and are subject to the additional restrictions listed in the following table.

General	This report is not intended for distribution, publication to or use by any person or entity who is a citizen or resident of or
General	located in any country or jurisdiction where the distribution, publication or use of this report would be contrary to
	applicable law or regulation.
Hong Kong	This report is distributed in Hong Kong by UOB Kay Hian (Hong Kong) Limited ("UOBKHHK"), which is regulated by the
riong Rong	Securities and Futures Commission of Hong Kong. Neither the analyst(s) preparing this report nor his associate, has
	trading and financial interest and relevant relationship specified under Para. 16.4 of Code of Conduct in the listed
	corporation covered in this report. UOBKHHK does not have financial interests and business relationship specified under
	Para. 16.5 of Code of Conduct with the listed corporation covered in this report. Where the report is distributed in Hong
	Kong and contains research analyses or reports from a foreign research house, please note:
	(i) recipients of the analyses or reports are to contact UOBKHHK (and not the relevant foreign research house) in Hong
	Kong in respect of any matters arising from, or in connection with, the analysis or report; and
	(ii) to the extent that the analyses or reports are delivered to and intended to be received by any person in Hong Kong
	who is not a professional investor, or institutional investor, UOBKHHK accepts legal responsibility for the contents of the
	analyses or reports only to the extent required by law.
Indonesia	This report is distributed in Indonesia by PT UOB Kay Hian Sekuritas, which is regulated by Financial Services Authority
ilidollesia	of Indonesia ("OJK"). Where the report is distributed in Indonesia and contains research analyses or reports from a
	foreign research house, please note recipients of the analyses or reports are to contact PT UOBKH (and not the relevant
	foreign research house) in Indonesia in respect of any matters arising from, or in connection with, the analysis or report.
Malaysia	Where the report is distributed in Malaysia and contains research analyses or reports from a foreign research house, the
Walaysia	recipients of the analyses or reports are to contact UOBKHM (and not the relevant foreign research house) in Malaysia,
	at +603-21471988, in respect of any matters arising from, or in connection with, the analysis or report as UOBKHM is the
	registered person under CMSA to distribute any research analyses in Malaysia.
Singapore	This report is distributed in Singapore by UOB Kay Hian Private Limited ("UOBKH"), which is a holder of a capital
Jgaps.s	markets services licence and an exempt financial adviser regulated by the Monetary Authority of Singapore. Where the
	report is distributed in Singapore and contains research analyses or reports from a foreign research house, please note:
	(i) recipients of the analyses or reports are to contact UOBKH (and not the relevant foreign research house) in Singapore
	in respect of any matters arising from, or in connection with, the analysis or report; and
	(ii) to the extent that the analyses or reports are delivered to and intended to be received by any person in Singapore
	who is not an accredited investor, expert investor or institutional investor, UOBKH accepts legal responsibility for the
	contents of the analyses or reports only to the extent required by law.
Thailand	This report is distributed in Thailand by UOB Kay Hian Securities (Thailand) Public Company Limited, which is regulated
	by the Securities and Exchange Commission of Thailand.
United	This report is being distributed in the UK by UOB Kay Hian (U.K.) Limited, which is an authorised person in the meaning
Kingdom	of the Financial Services and Markets Act and is regulated by The Financial Conduct Authority. Research distributed in
	the UK is intended only for institutional clients.
United	This report cannot be distributed into the U.S. or to any U.S. person or entity except in compliance with applicable U.S.
States of	laws and regulations. It is being distributed in the U.S. by UOB Kay Hian (US) Inc, which accepts responsibility for its
America	contents. Any U.S. person or entity receiving this report and wishing to effect transactions in any securities referred to in
('U.S.')	the report should contact UOB Kay Hian (US) Inc. directly.

Copyright 2024, UOB Kay Hian Pte Ltd. All rights reserved.

http://research.uobkayhian.com

RCB Regn. No. 197000447W