Wednesday, 23 October 2024

COMPANY UPDATE

Parkway Life REIT (PREIT SP)

Maiden Acquisition In Third Core Market France

The acquisition of 11 nursing homes in France provides NPI yield of 6.5% and is DPU accretive by 1.6% despite being fully funded by an equity fund raising. The nursing home market in France is highly regulated and very fragmented. PREIT gained a foothold and strategic partner for further expansion in Europe. PREIT's defensive strength is supported by its healthcare orientation, long WALE of 15.3 years and healthy aggregate leverage of 33.3%. Maintain BUY. Target price: \$\$5.12.

WHAT'S NEW

- Entry into third core market France. Parkway Life REIT (PREIT) has entered into a sale and leaseback arrangement with DomusVi, the third largest aged care operator in Europe. It will acquire 11 nursing home properties with 850 beds in France for €111.2m (S\$159.9m), representing a discount of 3.6% compared with Cushman & Wakefield's valuation of S\$165.8m. The properties will be leased to and operated by DomusVi for 12 years upon completion of the acquisition, which is expected by 4Q24.
- Highly regulated with high barriers to entry. France is one of the largest private nursing home markets in Europe with real estate value of €19b. France has an ageing population and over 22% of its residents are over 65 years old. The government subsidises 60-65% of nursing home bills, while the remaining 35-40% is paid out of pocket. The industry is highly regulated with no new nursing beds expected to be authorised till 2028. There is a shortage of aged care facilities with less than one bed available for every 10 senior citizens over 65 years old.
- Enhancing geographical and tenant diversification. The acquisition increases the size of PREIT's healthcare portfolio by 7% to S\$2.4b. France is expected to account for 6.6% of its portfolio valuation. The exposure to nursing homes is estimated to expand from 32.9% to 37.3% of portfolio valuation. The proportion of its revenue hedged against inflation will increase by 4.8ppt from 62.6% to 65.6%. DomusVi will become its second largest tenant accounting for 8.1% of gross revenue. The reliance on its sponsor IHH Healthcare would be reduced from 62.6% to 57.5%.
- DomusVi is an established Pan-European operator with significant presence across western Europe and more than 40 years of track record. It operates in France, Germany, Ireland, Netherlands, Portugal and Spain. The group currently operates close to 600 nursing homes and assisted living homes. The nursing home industry in France is highly fragmented. The acquisition provides PREIT with a foothold to grow via acquisitions as the industry consolidates. PREIT and DomusVi are strategically aligned for collaborative growth and expansion across Europe.

KEY FINANCIALS

2022	2023	2024F	2025F	2026F
130	147	150	166	160
105	122	127	140	132
105	122	127	140	132
41	100	111	223	199
92	103	111	123	114
15.2	17.0	18.3	18.9	17.6
14.4	14.8	14.4	15.0	17.8
26.3	23.4	21.8	21.2	22.7
1.7	1.7	1.5	1.5	1.4
3.6	3.7	3.6	3.8	4.5
31.6	68.1	73.5	134.6	124.6
57.4	56.4	49.8	47.4	45.4
18.2	11.3	12.8	13.8	12.8
2.9	7.1	7.3	13.3	11.2
-	-	14.8	15.0	17.8
-	-	0.97	1.00	1.00
	130 105 105 41 92 15.2 14.4 26.3 1.7 3.6 31.6 57.4 18.2	130 147 105 122 105 122 41 100 92 103 15.2 17.0 14.4 14.8 26.3 23.4 1.7 1.7 3.6 3.7 31.6 68.1 57.4 56.4 18.2 11.3	130 147 150 105 122 127 105 122 127 41 100 111 92 103 111 15.2 17.0 18.3 14.4 14.8 14.4 26.3 23.4 21.8 1.7 1.7 1.5 3.6 3.7 3.6 31.6 68.1 73.5 57.4 56.4 49.8 18.2 11.3 12.8 2.9 7.1 7.3 - 14.8	130 147 150 166 105 122 127 140 105 122 127 140 41 100 111 223 92 103 111 123 15.2 17.0 18.3 18.9 14.4 14.8 14.4 15.0 26.3 23.4 21.8 21.2 1.7 1.7 1.5 1.5 3.6 3.7 3.6 3.8 31.6 68.1 73.5 134.6 57.4 56.4 49.8 47.4 18.2 11.3 12.8 13.8 2.9 7.1 7.3 13.3 - 14.8 15.0

Source: Parkway Life REIT, Bloomberg, UOB Kay Hian

BUY

(Maintained)

Share Price	S\$3.99
Target Price	S\$5.12
Upside	+28.3%
(Previous TP	S\$5.07

COMPANY DESCRIPTION

Parkway Life REIT (PREIT) is one of Asia's largest listed healthcare REITs. It invests primarily in income-producing real estate and real estate-related assets used primarily for healthcare and healthcare-related purposes.

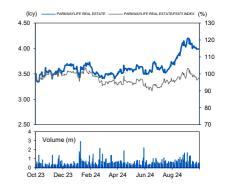
STOCK DATA

GICS sector	Real Estate
Bloomberg ticker:	PREIT SP
Shares issued (m):	605.0
Market cap (S\$m):	2,414.0
Market cap (US\$m):	1,833.5
3-mth avg daily t'over (US\$m):	2.0

Price Performance (%)

52-week h	igh/low		S\$4.30/S\$3.34			
1mth	3mth	6mth	1yr	YTD		
(2.4)	10.2	15.0	15.7	8.7		
Major Sl	nareholder	s		%		
Parkway H	Hldgs			35.5		
Cohen & S	Steers		7.0			
EV24 NA\	//Share (S\$)			2.67		
(' ')						
FY24 Net	Debt/Share (1.33			

PRICE CHART



Source: Bloomberg

ANALYST(S)

Jonathan Koh, CFA, MSc Econ

+65 6590 6620

jonathankoh@uobkayhian.com



Wednesday, 23 October 2024

STOCK IMPACT

- A new horizon to pursue growth. We view the acquisition positively as PREIT has identified its third core market, which provides a foothold for further expansion into Europe. PREIT has also found a new strategic partner.
- Yield-accretive despite being fully funded by equity fund raising. The 11 nursing home properties provide NPI yield of 6.5%. Occupancy cost of 20-30% is in line with its healthcare assets in Singapore and Japan. The acquisition is fully funded by a private placement of new units to raise S\$180m and is accretive to pro forma 2023 DPU by 1.6% assuming new units are issued at S\$3.84. NAV per unit is expected to increase 4.4% to S\$2.44. The acquisition will lower aggregate leverage as of Jun 24 by 2.6ppt from 35.3% to 32.7%. PREIT's headroom for debt-funded acquisitions has increased by 36% to S\$558m based on aggregate leverage of 45%.

EARNINGS REVISION/RISK

• We raised our 2025 DPU forecast by 2% to 15.0 S cents due to the acquisition of 11 nursing homes in France.

VALUATION/RECOMMENDATION

- Maintain BUY. PREIT appeals to risk-averse investors who value PREIT's defensive strength due to its healthcare orientation and long WALE of 15.3 years.
- Our target price of S\$5.12 is based on DDM (cost of equity: 6.25%, terminal growth: 3.0%).

SHARE PRICE CATALYST

- Higher contributions from the extended leases for Singapore hospitals.
- · Yield-accretive acquisitions in Singapore.

KEY OPERATING METRICS - PREIT

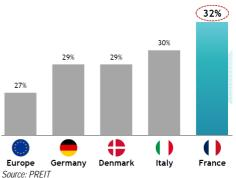
						yuy 76	quq %
	3Q23	4Q23	1Q24	2Q24	3Q24	change	change*
DPU (S cents)	3.70	3.78	3.79	3.75	3.76	1.6%	0.3%
Occupancy	99.7%	99.7%	99.7%	99.7%	99.7%	0ppt	0ppt
Aggregate Leverage	36.0%	35.6%	36.4%	35.3%	37.5%	1.5ppt	2.2ppt
Average Cost of Debt	1.32%	1.27%	1.30%	1.35%	1.36%	0.04ppt	0.01ppt
WALE by Gross Revenue (years)	16.5	16.3	16.2	16.1	15.8	-0.7yrs	-0.2yrs
Weighted Average Debt Maturity (years)	2.8	2.8	3.4	3.3	3.0	0.2yrs	-0.3yrs
Source: DDEIT LIOD Vay Llian							

Source: PREIT, UOB Kay Hian

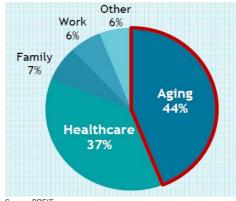
OVERVIEW OF FRANCE ACQUISITION



SOCIAL SECURITY SPENDING IN EUROPE



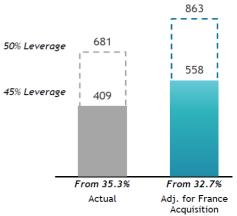
BREAKDOWN OF FRENCH SOCIAL EXPENDITURE



Source: PREIT

VOV %

PRO FORMA DEBT HEADROOM (JUN 24)



Source: PREIT



Wednesday, 23 October 2024

PROFIT & LOSS					BALANCE SHEET				
Year to 31 Dec (S\$m)	2023	2024F	2025F	2026F	Year to 31 Dec (S\$m)	2023	2024F	2025F	2026F
Net turnover	147.5	150.3	165.7	159.8	Fixed assets	2,231.0	2,461.7	2,611.7	2,696.4
EBITDA	121.6	127.3	140.2	131.8	Other LT assets	67.0	39.3	39.3	39.3
Deprec. & amort.	0.0	0.0	0.0	0.0	Cash/ST investment	28.5	27.4	31.5	33.4
EBIT	121.6	127.3	140.2	131.8	Other current assets	7.7	9.7	10.6	10.2
Total other non-operating income	(2.6)	0.0	100.0	84.7	Total assets	2,334.1	2,538.1	2,693.0	2,779.3
Associate contributions	0.0	0.0	0.0	0.0	ST debt	53.5	53.5	53.5	53.5
Net interest income/(expense)	(10.8)	(9.9)	(10.2)	(10.3)	Other current liabilities	33.0	27.7	30.4	29.3
Pre-tax profit	108.3	117.4	230.0	206.2	LT debt	772.8	780.0	805.0	810.0
Tax	(7.8)	(6.9)	(7.0)	(7.1)	Other LT liabilities	60.2	58.6	60.5	59.7
Minorities	0.0	0.0	0.0	0.0	Shareholders' equity	1,414.6	1,618.2	1,743.6	1,826.7
Perpetual Securities	0.0	0.0	0.0	0.0	Minority interest	0.0	0.0	0.0	0.0
Net profit	100.5	110.6	223.0	199.1	Total liabilities & equity	2,334.1	2,538.1	2,693.0	2,779.3
Net profit (adj.)	103.0	110.6	123.0	114.4					
CASH FLOW					KEY METRICS				
Year to 31 Dec (S\$m)	2023	2024F	2025F	2026F	Year to 31 Dec (%)	2023	2024F	2025F	2026F
Operating	108.7	141.7	139.4	128.8	Profitability				
Pre-tax profit	118.3	117.4	130.0	121.5	EBITDA margin	82.4	84.7	84.6	82.5
Tax	0.0	0.0	0.0	0.0	Pre-tax margin	73.4	78.1	138.8	129.0
Deprec. & amort.	0.0	0.0	0.0	0.0	Net margin	68.1	73.5	134.6	124.6
Associates	0.0	0.0	0.0	0.0	ROA	4.3	4.5	8.5	7.3
Working capital changes	0.0	0.0	0.0	0.0	ROE	7.1	7.3	13.3	11.2
Non-cash items	0.0	0.0	0.0	0.0					
Other operating cashflows	(9.7)	24.3	9.4	7.3	Growth				
Investing	(49.6)	(232.6)	(52.0)	(5.0)	Turnover	13.5	1.9	10.2	(3.6)
Capex (growth)	(31.0)	(52.0)	(52.0)	(5.0)	EBITDA	16.0	4.7	10.1	(6.0)
Capex (maintenance)	(18.6)	(180.6)	0.0	0.0	Pre-tax profit	124.5	8.5	95.8	(10.4)
Proceeds from sale of assets	0.0	0.0	0.0	0.0	Net profit	144.2	10.0	101.7	(10.7)
Others	0.0	0.0	0.0	0.0	Net profit (adj.)	12.0	7.3	11.2	(7.0)
Financing	(67.9)	89.8	(83.3)	(121.8)	EPU	12.0	7.3	3.2	(7.0)
Distribution to unitholders	(88.4)	(87.0)	(97.6)	(116.0)					
Issue of shares	0.0	180.0	0.0	0.0	Leverage				
Proceeds from borrowings	31.3	7.2	25.0	5.0	Debt to total capital	36.9	34.0	33.0	32.1
Loan repayment	0.0	0.0	0.0	0.0	Debt to equity	58.4	51.5	49.2	47.3
Others/interest paid	(10.9)	(10.4)	(10.7)	(10.8)	Net debt/(cash) to equity	56.4	49.8	47.4	45.4
Net cash inflow (outflow)	(8.8)	(1.1)	4.1	1.9	Interest cover (x)	11.3	12.8	13.8	12.8
Beginning cash & cash equivalent	40.0	28.5	27.4	31.5					
Changes due to forex impact	(2.7)	0.0	0.0	0.0					
Ending cash & cash equivalent	28.5	27.4	31.5	33.4					



Wednesday, 23 October 2024

Disclosures/Disclaimers

This report is prepared by UOB Kay Hian Private Limited ("UOBKH"), which is a holder of a capital markets services licence and an exempt financial adviser in Singapore.

This report is provided for information only and is not an offer or a solicitation to deal in securities or to enter into any legal relations, nor an advice or a recommendation with respect to such securities.

This report is prepared for general circulation. It does not have regard to the specific investment objectives, financial situation and the particular needs of any recipient hereof. Advice should be sought from a financial adviser regarding the suitability of the investment product, taking into account the specific investment objectives, financial situation or particular needs of any person in receipt of the recommendation, before the person makes a commitment to purchase the investment product.

This report is confidential. This report may not be published, circulated, reproduced or distributed in whole or in part by any recipient of this report to any other person without the prior written consent of UOBKH. This report is not directed to or intended for distribution to or use by any person or any entity who is a citizen or resident of or located in any locality, state, country or any other jurisdiction as UOBKH may determine in its absolute discretion, where the distribution, publication, availability or use of this report would be contrary to applicable law or would subject UOBKH and its connected persons (as defined in the Financial Advisers Act, Chapter 110 of Singapore) to any registration, licensing or other requirements within such jurisdiction.

The information or views in the report ("Information") has been obtained or derived from sources believed by UOBKH to be reliable. However, UOBKH makes no representation as to the accuracy or completeness of such sources or the Information and UOBKH accepts no liability whatsoever for any loss or damage arising from the use of or reliance on the Information. UOBKH and its connected persons may have issued other reports expressing views different from the Information and all views expressed in all reports of UOBKH and its connected persons are subject to change without notice. UOBKH reserves the right to act upon or use the Information at any time, including before its publication herein.

Except as otherwise indicated below, (1) UOBKH, its connected persons and its officers, employees and representatives may, to the extent permitted by law, transact with, perform or provide broking, underwriting, corporate finance-related or other services for or solicit business from, the subject corporation(s) referred to in this report; (2) UOBKH, its connected persons and its officers, employees and representatives may also, to the extent permitted by law, transact with, perform or provide broking or other services for or solicit business from, other persons in respect of dealings in the securities referred to in this report or other investments related thereto; (3) the officers, employees and representatives of UOBKH may also serve on the board of directors or in trustee positions with the subject corporation(s) referred to in this report. (All of the foregoing is hereafter referred to as the "Subject Business"); and (4) UOBKH may otherwise have an interest (including a proprietary interest) in the subject corporation(s) referred to in this report.

As of the date of this report, no analyst responsible for any of the content in this report has any proprietary position or material interest in the securities of the corporation(s) which are referred to in the content they respectively author or are otherwise responsible for.

IMPORTANT DISCLOSURES FOR U.S. PERSONS

This research report was prepared by UOBKH, a company authorized, as noted above, to engage in securities activities in Singapore. UOBKH is not a registered broker-dealer in the United States and, therefore, is not subject to U.S. rules regarding the preparation of research reports and the independence of research analysts. This research report is provided for distribution by UOBKH (whether directly or through its US registered broker dealer affiliate named below) to "major U.S. institutional investors" in reliance on the exemption from registration provided by Rule 15a-6 of the U.S. Securities Exchange Act of 1934, as amended (the "Exchange Act"). All US persons that receive this document by way of distribution from or which they regard as being from UOBKH by their acceptance thereof represent and agree that they are a major institutional investor and understand the risks involved in executing transactions in securities.

Any U.S. recipient of this research report wishing to effect any transaction to buy or sell securities or related financial instruments based on the information provided in this research report should do so only through UOB Kay Hian (U.S.) Inc ("UOBKHUS"), a registered broker-dealer in the United States. Under no circumstances should any recipient of this research report effect any transaction to buy or sell securities or related financial instruments through UOBKH.

UOBKHUS accepts responsibility for the contents of this research report, subject to the terms set out below, to the extent that it is delivered to and intended to be received by a U.S. person other than a major U.S. institutional investor.

The analyst whose name appears in this research report is not registered or qualified as a research analyst with the Financial Industry Regulatory Authority ("FINRA") and may not be an associated person of UOBKHUS and, therefore, may not be subject to applicable restrictions under FINRA Rules on communications with a subject company, public appearances and trading securities held by a research analyst account.



Wednesday, 23 October 2024

Analyst Certification/Regulation AC

Each research analyst of UOBKH who produced this report hereby certifies that (1) the views expressed in this report accurately reflect his/her personal views about all of the subject corporation(s) and securities in this report; (2) the report was produced independently by him/her; (3) he/she does not carry out, whether for himself/herself or on behalf of UOBKH or any other person, any of the Subject Business involving any of the subject corporation(s) or securities referred to in this report; and (4) he/she has not received and will not receive any compensation that is directly or indirectly related or linked to the recommendations or views expressed in this report or to any sales, trading, dealing or corporate finance advisory services or transaction in respect of the securities in this report. However, the compensation received by each such research analyst is based upon various factors, including UOBKH's total revenues, a portion of which are generated from UOBKH's business of dealing in securities.

Reports are distributed in the respective countries or jurisdictions by the respective entities and are subject to the additional restrictions listed in the following table.

General	This report is not intended for distribution, publication to or use by any person or entity who is a citizen or resident of or located in any country or jurisdiction where the distribution, publication or use of this report would be contrary to applicable law or regulation.
Hong Kong	This report is distributed in Hong Kong by UOB Kay Hian (Hong Kong) Limited ("UOBKHHK"), which is regulated by the Securities and Futures Commission of Hong Kong. Neither the analyst(s) preparing this report nor his associate, has trading and financial interest and relevant relationship specified under Para. 16.4 of Code of Conduct in the listed corporation covered in this report. UOBKHHK does not have financial interests and business relationship specified under Para. 16.5 of Code of Conduct with the listed corporation covered in this report. Where the report is distributed in Hong Kong and contains research analyses or reports from a foreign research house, please note: (i) recipients of the analyses or reports are to contact UOBKHHK (and not the relevant foreign research house) in Hong Kong in respect of any matters arising from, or in connection with, the analysis or report; and (ii) to the extent that the analyses or reports are delivered to and intended to be received by any person in Hong Kong who is not a professional investor, or institutional investor, UOBKHHK accepts legal responsibility for the contents of the analyses or reports only to the extent required by law.
Indonesia	This report is distributed in Indonesia by PT UOB Kay Hian Sekuritas, which is regulated by Financial Services Authority of Indonesia ("OJK"). Where the report is distributed in Indonesia and contains research analyses or reports from a foreign research house, please note recipients of the analyses or reports are to contact PT UOBKH (and not the relevant foreign research house) in Indonesia in respect of any matters arising from, or in connection with, the analysis or report.
Malaysia	Where the report is distributed in Malaysia and contains research analyses or reports from a foreign research house, the recipients of the analyses or reports are to contact UOBKHM (and not the relevant foreign research house) in Malaysia, at +603-21471988, in respect of any matters arising from, or in connection with, the analysis or report as UOBKHM is the registered person under CMSA to distribute any research analyses in Malaysia.
Singapore	This report is distributed in Singapore by UOB Kay Hian Private Limited ("UOBKH"), which is a holder of a capital markets services licence and an exempt financial adviser regulated by the Monetary Authority of Singapore. Where the report is distributed in Singapore and contains research analyses or reports from a foreign research house, please note: (i) recipients of the analyses or reports are to contact UOBKH (and not the relevant foreign research house) in Singapore in respect of any matters arising from, or in connection with, the analysis or report; and (ii) to the extent that the analyses or reports are delivered to and intended to be received by any person in Singapore who is not an accredited investor, expert investor or institutional investor, UOBKH accepts legal responsibility for the contents of the analyses or reports only to the extent required by law.
Thailand	This report is distributed in Thailand by UOB Kay Hian Securities (Thailand) Public Company Limited, which is regulated by the Securities and Exchange Commission of Thailand.
United Kingdom	This report is being distributed in the UK by UOB Kay Hian (U.K.) Limited, which is an authorised person in the meaning of the Financial Services and Markets Act and is regulated by The Financial Conduct Authority. Research distributed in the UK is intended only for institutional clients.
United States of America ('U.S.')	This report cannot be distributed into the U.S. or to any U.S. person or entity except in compliance with applicable U.S. laws and regulations. It is being distributed in the U.S. by UOB Kay Hian (US) Inc, which accepts responsibility for its contents. Any U.S. person or entity receiving this report and wishing to effect transactions in any securities referred to in the report should contact UOB Kay Hian (US) Inc. directly.

Copyright 2024, UOB Kay Hian Pte Ltd. All rights reserved.

http://research.uobkayhian.com

RCB Regn. No. 197000447W