Friday, 20 September 2024

COMPANY UPDATE

LHN (LHN SP)

3QFY24: Strategic Moves Pave The Way For Promising Future Growth

In LHN's 3QFY24 update, we see continued expansion across all its business segments. Coliwoo remains the key growth driver with 2,401 keys (+10% qoq), while the construction of its food factory is progressing well. LHN has been active in capital recycling, with the sale of its 40%-owned BTSC carpark and acquisition of a 50% stake in Wilmer Place. In both the facility management and energy businesses, more contracts were secured. Maintain BUY with an unchanged target price of \$\$0.40.

WHAT'S NEW

- Coliwoo occupancy rises qoq; overall rate above 90%. In 3QFY24, LHN successfully grew its Coliwoo co-living portfolio by 250 keys (or 10% qoq) to 2,401 in Singapore (1HFY24: 2,151 keys). The average occupancy rate improved from 91.8% in 1HFY24 to 95% in 3QFY24, driven by strategic pricing, tourism and talent influx, and new projects like Coliwoo Hotel Pasir Panjang. Management targets Coliwoo's portfolio to exceed 3,000 keys by 2Q25. Together with its industrial and commercial properties, overall occupancy is robust at over 90% as of Jun 24.
- Successful capital recycling initiatives. LHN acquired Wilmer Place at 50 Armenian Street with a 50% share in a joint venture for S\$26.5m, of which LHN's share is S\$13.25m. This will be managed and operated as a co-living property under Coliwoo. Simultaneously, the Group divested its 40% stake in the Bukit Timah Shopping Centre (BTSC) carpark, which was acquired for S\$16m in Dec 20, for S\$22m in Jul 24. This is expected to generate around S\$4m in net proceeds for LHN and boost cash flow.
- Actively expanding energy capacity. In 3QFY24, LHN secured two solar energy contracts, increasing total capacity to around 6.0 megawatts (MW) (+54% ytd). Post 3QFY24, we note that LHN has secured another three contracts with a combined capacity of around 0.8MW, further expanding total capacity by 13%. Management expects an IRR of 20-30%, and targets to increase its total capacity by 2MW annually. Also, the Group and its joint venture operate 17 electric vehicle (EV) charging stations in total, with an additional contract secured in 3QFY24 to install and manage more stations.
- Facilities management business sees growth. Within the facilities management division, LHN secured 28 new contracts and renewed 16 existing ones. Leveraging advanced technologies to optimise space utilisation and enhance efficiency, LHN has also elevated its market presence in the parking sector. It now manages 94 carparks with over 25,000 lots in Singapore, reflecting a significant rise from 1HFY24 (78 vehicle parks with 24,000 spaces). LHN still manages three car parks in Hong Kong, but is looking to exit the market after contract expiry at end-24 due to continued underperformance.

KEY FINANCIALS

Year to 30 Sep (S\$m)	2022	2023	2024F	2025F	2026F
Net turnover	84	94	113	122	132
EBITDA	37	39	36	40	43
Operating profit	17	19	25	27	29
Net profit (rep./act.)	47	40	23	29	32
Net profit (adj.)	20	16	24	25	27
EPS (S\$ cents)	4.8	3.9	5.7	6.0	6.3
PE (x)	7.3	9.2	6.3	5.9	5.6
P/B (x)	0.8	0.7	0.6	0.6	0.6
EV/EBITDA (x)	7.7	7.2	7.9	7.1	6.6
Dividend yield (%)	4.9	8.5	7.0	7.6	8.5
Net margin (%)	56.2	42.9	20.7	23.4	24.0
Net debt/(cash) to equity (%)	58.3	58.6	57.1	48.2	39.1
Interest cover (x)	8.2	4.4	3.6	4.0	4.1
ROE (%)	28.6	20.0	10.5	12.0	12.4
Consensus net profit	-	-	23.7	28.5	30.2
UOBKH/Consensus (x)	-	-	1.00	0.88	0.88

Source: LHN, Bloomberg, UOB Kay Hian

BUY

(Maintained)

Share Price S\$0.355
Target Price S\$0.400
Upside +12.7%

COMPANY DESCRIPTION

LHN Group is an integrated real estate management service company with a market-leading position in the co-living space.

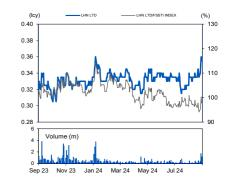
STOCK DATA

GICS sector	Real Estate
Bloomberg ticker:	LHN:SP
Shares issued (m):	418.3
Market cap (S\$m):	148.5
Market cap (US\$m):	115.0
3-mth avg daily t'over (US\$m):	0.1

Price Performance (%)

52-week l	high/low	S\$0.360/S\$0.300		
1mth	3mth	1mth	3mth	1mth
9.2	4.4	6.0	6.0	7.6
Major S	hareholde	rs		%
Lim Lung	Tieng		54.0	
FY24 NA	V/Share (S\$)		0.55	
FY24 Net	Cash/Share		0.31	

PRICE CHART



Source: Bloomberg

ANALYST(S)

Heidi Mo +65 6590 6630

heidimo@uobkayhian.com



Friday, 20 September 2024

STOCK IMPACT

- Potential special payouts with more assets unlocked. The construction of LHN's food processing factory at 55 Tuas South is progressing as planned, and management expects it to obtain Temporary Occupation Permit and commence pre-sales in Sep 24. With excellent connectivity to the Tuas 2nd Link and future Tuas Mega Port, management is confident in the competitive pricing of the 49 strata units. It expects to generate a pre-tax profit of S\$10m from the sale, of which LHN holds a 60% stake. Besides this, the Golden Mile Tower will be put up for tender, with LHN owning 50% of the carpark. We have not factored in any special dividends into our financial estimates.
- Robust project pipeline for Coliwoo... Coliwoo continues to expand its footprint in Singapore, with the recently launched 268 River Valley quickly achieving a 60% sign-up rate within two weeks of operation. The two lodging facilities with MOH Holdings (MOHH) of around 351 keys have also been completed in end-Aug 24. Management shared that the facilities are fully occupied and expected to contribute from Sep 24. Upcoming projects include 288 River Valley, 48 & 50 Arab Street and the GSM building, which are slated to open in 4QFY24, 1QFY25 and 3QFY25 respectively. We expect LHN to achieve its target of 3,000 keys under its co-living portfolio by 2Q25.
- ...with plans for expansion in the ASEAN region. LHN is also exploring opportunities for
 regional expansion, with a focus on master leases and target of around 200 keys to ensure
 scalability and profitability. Management aims to capitalise on the region's rapid urbanisation,
 growing mobile workforce and demand for flexible, affordable housing to boost occupancy
 and overall financial performance.

EARNINGS REVISION/RISK

· Earnings revision: None.

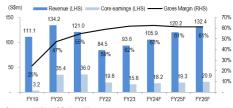
VALUATION/RECOMMENDATION

 Maintain BUY with an unchanged PE-based target price of \$\$0.40, pegged to 9x FY24F PE, based on its long-term historical average PE. We like LHN for its attractive dividend yield of 7.0%, with its leading market share in the co-living space and steady expansion pipeline.

SHARE PRICE CATALYST

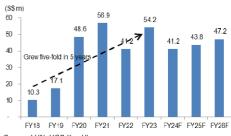
- Divestment of 55 Tuas South and other assets that may lead to special dividends.
- Higher-than-expected growth in co-living keys and occupancy rates.

REVENUE, CORE EARNINGS AND GROSS MARGIN



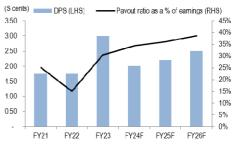
Source: LHN, UOB Kay Hian

OPERATING CASH FLOW HAS GROWN FIVE-FOLD IN FIVE YEARS



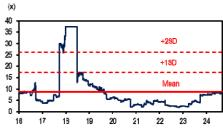
Source: LHN, UOB Kay Hian

DPS AND DIVIDEND PAYOUT RATIO



Source: LHN, UOB Kay Hian

HISTORICAL PE BAND



Source: Bloomberg, UOB Kay Hian



Regiona		Mor	ning	Notes
---------	--	-----	------	-------

Friday, 20 September 2024

PROFIT & LOSS					BALANCE SHEET				
Year to 30 Sep (S\$m)	2023	2024F	2025F	2026F	Year to 30 Sep (S\$m)	2023	2024F	2025F	2026F
Net turnover	93.6	112.9	122.1	132.3	Fixed assets	352.3	371.3	378.7	384.9
EBITDA	39.2	36.1	39.6	43.1	Other LT assets	64.0	64.0	64.0	64.0
Deprec. & amort.	20.1	11.0	12.6	13.8	Cash/ST investment	41.6	37.5	49.4	64.5
EBIT	19.1	25.0	27.1	29.3	Other current assets	96.2	96.2	96.2	96.2
Total other non-operating income	11.0	9.5	13.4	15.1	Total assets	554.1	569.0	588.4	609.6
Associate contributions	1.7	5.0	5.2	5.4	ST debt	18.8	18.8	18.8	18.8
Net interest income/(expense)	(8.9)	(10.0)	(10.0)	(10.5)	Other current liabilities	78.0	78.0	78.0	78.0
Pre-tax profit	22.9	29.5	35.6	39.3	LT debt	149.5	149.5	149.5	149.5
Tax	(4.1)	(4.1)	(5.0)	(5.5)	Other LT liabilities	89.7	89.7	89.7	89.7
Minorities	21.3	(2.0)	(2.0)	(2.0)	Shareholders' equity	216.2	229.1	246.5	265.7
Net profit	40.2	23.3	28.6	31.8	Minority interest	1.9	3.9	5.9	7.9
Net profit (adj.)	15.7	23.7	25.1	26.5	Total liabilities & equity	554.1	569.0	588.4	609.6
CASH FLOW					KEY METRICS				
Year to 30 Sep (S\$m)	2023	2024F	2025F	2026F	Year to 30 Sep (%)	2023	2024F	2025F	2026F
Operating Operating	34.2	46.8	49.7	52.9	Profitability				
Pre-tax profit	44.3	29.5	35.6	39.3	EBITDA margin	41.8	31.9	32.4	32.6
Tax	(4.1)	(4.1)	(5.0)	(5.5)	Pre-tax margin	24.5	26.1	29.2	29.7
Deprec. & amort.	20.1	11.0	12.6	13.8	Net margin	42.9	20.7	23.4	24.0
Associates	(2.9)	(5.0)	(5.2)	(5.4)	ROA	7.9	4.2	4.9	5.3
Working capital changes	13.4	0.0	0.0	0.0	ROE	20.0	10.5	12.0	12.4
Non-cash items	(23.8)	5.3	1.6	0.1	NOL	20.0	10.5	12.0	12.4
Other operating cashflows	(12.8)	10.0	10.0	10.5	Crowth				
Investing	(13.0)	(30.4)	(16.5)	(14.8)	Growth	10.0	20.7	0.0	0.0
Capex (growth)	(68.3)	(30.0)	(20.0)	(20.0)	Turnover	10.9	20.6	8.2	8.3
Investments	(11.7)	0.0	0.0	0.0	EBITDA	5.9	(8.0)	9.9	8.9
Proceeds from sale of assets	44.8	(0.4)	3.6	5.3	Pre-tax profit	(58.4)	28.4	20.9	10.3
Others	22.2	0.0	0.0	0.0	Net profit	(15.4)	(41.9)	22.7	11.0
Financing	(19.2)	(20.5)	(21.3)	(23.0)	Net profit (adj.)	(20.4)	50.4	5.9	5.8
Dividend payments	(8.1)	(10.5)	(11.3)	(12.5)	EPS	(20.4)	47.0	5.9	5.8
Issue of shares	0.0	0.0	0.0	0.0					
Proceeds from borrowings	63.2	0.0	0.0	0.0	Leverage				
Loan repayment	(26.5)	0.0	0.0	0.0	Debt to total capital	43.6	41.9	40.0	38.1
Others/interest paid	(47.7)	(10.0)	(10.0)	(10.5)	Debt to equity	77.8	73.5	68.3	63.3
Net cash inflow (outflow)	2.0	(4.1)	11.9	15.1	Net debt/(cash) to equity	58.6	57.1	48.2	39.1
Beginning cash & cash equivalent	39.7	41.6	37.5	49.4	Interest cover (x)	4.4	3.6	4.0	4.1
Changes due to forex impact	(0.2)	0.0	0.0	0.0					
Ending cash & cash equivalent	41.6	37.5	49.4	64.5					



Friday, 20 September 2024

Disclosures/Disclaimers

This report is prepared by UOB Kay Hian Private Limited ("UOBKH"), which is a holder of a capital markets services licence and an exempt financial adviser in Singapore.

This report is provided for information only and is not an offer or a solicitation to deal in securities or to enter into any legal relations, nor an advice or a recommendation with respect to such securities.

This report is prepared for general circulation. It does not have regard to the specific investment objectives, financial situation and the particular needs of any recipient hereof. Advice should be sought from a financial adviser regarding the suitability of the investment product, taking into account the specific investment objectives, financial situation or particular needs of any person in receipt of the recommendation, before the person makes a commitment to purchase the investment product.

This report is confidential. This report may not be published, circulated, reproduced or distributed in whole or in part by any recipient of this report to any other person without the prior written consent of UOBKH. This report is not directed to or intended for distribution to or use by any person or any entity who is a citizen or resident of or located in any locality, state, country or any other jurisdiction as UOBKH may determine in its absolute discretion, where the distribution, publication, availability or use of this report would be contrary to applicable law or would subject UOBKH and its connected persons (as defined in the Financial Advisers Act, Chapter 110 of Singapore) to any registration, licensing or other requirements within such jurisdiction.

The information or views in the report ("Information") has been obtained or derived from sources believed by UOBKH to be reliable. However, UOBKH makes no representation as to the accuracy or completeness of such sources or the Information and UOBKH accepts no liability whatsoever for any loss or damage arising from the use of or reliance on the Information. UOBKH and its connected persons may have issued other reports expressing views different from the Information and all views expressed in all reports of UOBKH and its connected persons are subject to change without notice. UOBKH reserves the right to act upon or use the Information at any time, including before its publication herein.

Except as otherwise indicated below, (1) UOBKH, its connected persons and its officers, employees and representatives may, to the extent permitted by law, transact with, perform or provide broking, underwriting, corporate finance-related or other services for or solicit business from, the subject corporation(s) referred to in this report; (2) UOBKH, its connected persons and its officers, employees and representatives may also, to the extent permitted by law, transact with, perform or provide broking or other services for or solicit business from, other persons in respect of dealings in the securities referred to in this report or other investments related thereto; (3) the officers, employees and representatives of UOBKH may also serve on the board of directors or in trustee positions with the subject corporation(s) referred to in this report. (All of the foregoing is hereafter referred to as the "Subject Business"); and (4) UOBKH may otherwise have an interest (including a proprietary interest) in the subject corporation(s) referred to in this report.

As of the date of this report, no analyst responsible for any of the content in this report has any proprietary position or material interest in the securities of the corporation(s) which are referred to in the content they respectively author or are otherwise responsible for.

IMPORTANT DISCLOSURES FOR U.S. PERSONS

This research report was prepared by UOBKH, a company authorized, as noted above, to engage in securities activities in Singapore. UOBKH is not a registered broker-dealer in the United States and, therefore, is not subject to U.S. rules regarding the preparation of research reports and the independence of research analysts. This research report is provided for distribution by UOBKH (whether directly or through its US registered broker dealer affiliate named below) to "major U.S. institutional investors" in reliance on the exemption from registration provided by Rule 15a-6 of the U.S. Securities Exchange Act of 1934, as amended (the "Exchange Act"). All US persons that receive this document by way of distribution from or which they regard as being from UOBKH by their acceptance thereof represent and agree that they are a major institutional investor and understand the risks involved in executing transactions in securities.

Any U.S. recipient of this research report wishing to effect any transaction to buy or sell securities or related financial instruments based on the information provided in this research report should do so only through UOB Kay Hian (U.S.) Inc ("UOBKHUS"), a registered broker-dealer in the United States. Under no circumstances should any recipient of this research report effect any transaction to buy or sell securities or related financial instruments through UOBKH.

UOBKHUS accepts responsibility for the contents of this research report, subject to the terms set out below, to the extent that it is delivered to and intended to be received by a U.S. person other than a major U.S. institutional investor.

The analyst whose name appears in this research report is not registered or qualified as a research analyst with the Financial Industry Regulatory Authority ("FINRA") and may not be an associated person of UOBKHUS and, therefore, may not be subject to applicable restrictions under FINRA Rules on communications with a subject company, public appearances and trading securities held by a research analyst account.



Friday, 20 September 2024

Analyst Certification/Regulation AC

Each research analyst of UOBKH who produced this report hereby certifies that (1) the views expressed in this report accurately reflect his/her personal views about all of the subject corporation(s) and securities in this report; (2) the report was produced independently by him/her; (3) he/she does not carry out, whether for himself/herself or on behalf of UOBKH or any other person, any of the Subject Business involving any of the subject corporation(s) or securities referred to in this report; and (4) he/she has not received and will not receive any compensation that is directly or indirectly related or linked to the recommendations or views expressed in this report or to any sales, trading, dealing or corporate finance advisory services or transaction in respect of the securities in this report. However, the compensation received by each such research analyst is based upon various factors, including UOBKH's total revenues, a portion of which are generated from UOBKH's business of dealing in securities.

Reports are distributed in the respective countries or jurisdictions by the respective entities and are subject to the additional restrictions listed in the following table.

General	This report is not intended for distribution, publication to or use by any person or entity who is a citizen or resident of or
General	located in any country or jurisdiction where the distribution, publication or use of this report would be contrary to
	applicable law or regulation.
Hong Kong	This report is distributed in Hong Kong by UOB Kay Hian (Hong Kong) Limited ("UOBKHHK"), which is regulated by the
Tiong Kong	Securities and Futures Commission of Hong Kong. Neither the analyst(s) preparing this report nor his associate, has
	trading and financial interest and relevant relationship specified under Para. 16.4 of Code of Conduct in the listed
	corporation covered in this report. UOBKHHK does not have financial interests and business relationship specified under
	Para. 16.5 of Code of Conduct with the listed corporation covered in this report. Where the report is distributed in Hong
	Kong and contains research analyses or reports from a foreign research house, please note:
	(i) recipients of the analyses or reports are to contact UOBKHHK (and not the relevant foreign research house) in Hong
	Kong in respect of any matters arising from, or in connection with, the analysis or report; and
	(ii) to the extent that the analyses or reports are delivered to and intended to be received by any person in Hong Kong
	who is not a professional investor, or institutional investor, UOBKHHK accepts legal responsibility for the contents of the
la denesia	analyses or reports only to the extent required by law.
Indonesia	This report is distributed in Indonesia by PT UOB Kay Hian Sekuritas, which is regulated by Financial Services Authority
	of Indonesia ("OJK"). Where the report is distributed in Indonesia and contains research analyses or reports from a
	foreign research house, please note recipients of the analyses or reports are to contact PT UOBKH (and not the relevant
Malausia	foreign research house) in Indonesia in respect of any matters arising from, or in connection with, the analysis or report.
Malaysia	Where the report is distributed in Malaysia and contains research analyses or reports from a foreign research house, the
	recipients of the analyses or reports are to contact UOBKHM (and not the relevant foreign research house) in Malaysia,
	at +603-21471988, in respect of any matters arising from, or in connection with, the analysis or report as UOBKHM is the
0:	registered person under CMSA to distribute any research analyses in Malaysia.
Singapore	This report is distributed in Singapore by UOB Kay Hian Private Limited ("UOBKH"), which is a holder of a capital
	markets services licence and an exempt financial adviser regulated by the Monetary Authority of Singapore. Where the
	report is distributed in Singapore and contains research analyses or reports from a foreign research house, please note:
	(i) recipients of the analyses or reports are to contact UOBKH (and not the relevant foreign research house) in Singapore
	in respect of any matters arising from, or in connection with, the analysis or report; and
	(ii) to the extent that the analyses or reports are delivered to and intended to be received by any person in Singapore
	who is not an accredited investor, expert investor or institutional investor, UOBKH accepts legal responsibility for the
Thailand	contents of the analyses or reports only to the extent required by law. This report is distributed in Thailand by UOB Kay Hian Securities (Thailand) Public Company Limited, which is regulated
maliand	
United	by the Securities and Exchange Commission of Thailand.
•	This report is being distributed in the UK by UOB Kay Hian (U.K.) Limited, which is an authorised person in the meaning
Kingdom	of the Financial Services and Markets Act and is regulated by The Financial Conduct Authority. Research distributed in
United	the UK is intended only for institutional clients.
United States of	This report cannot be distributed into the U.S. or to any U.S. person or entity except in compliance with applicable U.S.
	laws and regulations. It is being distributed in the U.S. by UOB Kay Hian (US) Inc, which accepts responsibility for its
America	contents. Any U.S. person or entity receiving this report and wishing to effect transactions in any securities referred to in
('U.S.')	the report should contact UOB Kay Hian (US) Inc. directly.

Copyright 2024, UOB Kay Hian Pte Ltd. All rights reserved.

http://research.uobkayhian.com

RCB Regn. No. 197000447W